LAMSYSTEMS

MICROBIOLOGICAL SAFETY CABINETS Class II

*Sliding sash









DESIGN A



SAFETY 🕉



CONTROL [1]



DISINFECTION



TESTING



It is SAVVY, quite savvy

www.lamsys.com





ENERGY EFFICIENCY •



ADVANTAGES OF EC FANS:

- Monitoring and accurate adjustment of operating modes with the microprocessor control system
- Low energy consumption
- · Low heat emission
- · Low noise level
- · No vibration
- Extended operating life



Class II microbiological safety cabinets SAVVY^{SL} are equipped with centrifugal, energy-efficinet and lownoise EC FANS that significantly decrease operating costs as well as reduce the level of acoustic noise and vibration ensuring comfortable work of the personnel.

LOW POWER CONSUMPTION OF THE CABINET $0.112\,\mathrm{KW}$

COMPARISON •



	Input Power kW	Power Consumption per Year kWh ^[2]	CO ₂ Emissions t/year ^[3]	SAVING	CO ₂ REDUCTION
5AVVY	0,112 [1]	233,0	0,123	30%	20%
Alternative*	0,160**	332,8	0,175		30%

- Equipment with equivalent technical characteristics produced by a known manufacturer was taken for comparison.
- ** Information was taken from the official advertising materials of the manufacturer.





- [1] The measurements are taken at operating mode whereat the fans and the work chamber lighting are on; the load on the built-in electric sockets is excluded.
- [2] 8 hours per day, 5 days, 52 weeks.
- [3] Each kWh of energy produced corresponds to 0.527 kg of CO₂ emission (source: https://www.carbonindependent.org/15.html

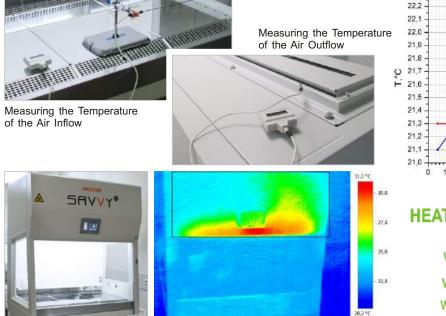
LOW ENERGY CONSUMPTION PROVIDES FOR LOW HEAT EMISSION REDUCING NECESSITY IN ROOM AIR CONDITIONING AND, THEREFORE, ITS COST.



HEAT EMISSION READINGS&CALCULATIONS

Microbiological safety cabinets generate heat that may cause room temperature increase and air humidity decrease leading to operator's discomfort, loss of efficiency, fatigue, skin irritation and itching.

Low energy consumption provides for low heat emission reducing necessity in room air conditioning and, therefore, its cost.



22.2
22.1
22.0
21.9
21.8
21.7
21.6
21.5
21.4
21.3
21.2

Airflow Temperature Diagram

HEAT EMISSION OF THE CABINET:

30 40 50

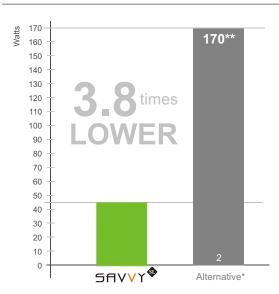
with fans and lighting on 45W with fans on and lighting off 25 W with lighting on and fans off 20 W

70 80 90


t. sec

100 110 120 130

Measuring the Temperature of the Front Panel Heated Area



- * Equipment with equivalent technical characteristics produced by a known manufacturer was taken for comparison.
- ** Information was taken from the official advertising materials of the manufacturer.



* The measurements are taken at operating mode whereat the fans and the work chamber lighting are on; the load on the built-in electric sockets is excluded.



MATERIALS

The body is made of metal with corrosion-resistant, non-flammable and non-absorbing powder coating. The tabletop is made of anti-corrosion, scratch and chemical resistant stainless steel AISI 304.

The front sash is made of laminated tempered glass, the side windows are made of tempered glass. All of the materials are resistant to cleaning and disinfecting agents as well as to formaldehyde or H₂O₂.

NB: When using chlorinated agents, keep in mind their corrosive effect including the impact on the stainless steel.



TOUCHSCREEN





Touchscreen ensures clear visualization of operating modes and simple control of the cabinet as well as provides the user with more service and maintenance information.

The screen allows for work in gloves and disinfection with liquids, i.e. hydrogen peroxide.

PULLOUT UV UNIT



The cabinet has a pullout UV unit which is placed at the bottom of the cabinet (outside contamination zone).

Key features of a pullout UV unit:

- passed TÜV NORD certification
- highly reliable in operation
- well-adapted for disinfection
- does not disturb the laminar flow
- does not require any additional space for storage
- controlled with optical position sensor
- equipped with dampers for smooth closing



Scanning or clicking the QR-code you can watch the video











POWER DRIVEN FRONT SASH •

Five preset positions of the front sash:

- 1. OPERATING POSITION in Main Operation mode.
- 2. UP POSITION for work chamber loading/unloading.
- 3. STOP BEFORE CLOSING for safety (see page 6).
- CLOSED POSITION in Standby mode or for work chamber UV irradiation.
- DOWN POSITION for disinfection of the upper part of the front sash.



HEPA FILTERS

The cabinet is equipped with H14 HEPA filters ensuring air cleaning efficiency of 99.995% for MPPS.

The filter is fixed with springs that ensure leak-tight sealing of the filter for the entire operating life. Filters special arrangement and a new hold-down system provides simple and safe filters replacement.



PASS-THROUGH PORTS

The cabinet is equipped with 3 pass-through ports (for power cords, media supply lines, etc.): 2 ports with diameter 22 mm and 1 port with diameter 49 mm.

Input of the communication is carried out using grommets that included into delivery set.

The grommet is cut off at a level corresponding to the diameter of the conductor. The perimeter of the grommet to the glass must be sealed, that prevents release of pathogenic aerosol from the working chamber through contact points and provides the operator and environment protection.



VOLTAGE FREE OUTPUT





The cabinet is equipped with two voltage free outputs for connecting external devices for the purpose of transmitting information about the current and operation status of the cabinet.


For example, using the voltage free output, it is possible to control the operating modes of the cabinet remotely, to start the supply and exhaust ventilation system when the cabinet is being switched on, etc.

LAMSYSTEMS SAFETY 5



MICROPROCESSOR CONTROL SYSTEM





The cabinet is featured with a microprocessor control system that immediately informs an operator on the reduction of the level of the cabinet protection via alarm messages displayed on the touchscreen and via an audible and visible alert.

The fan motor control system minimizes the power consumption of the operating cabinet as well as reduces the level of acoustic and electromagnetic noise.

The system of air consumption static regulation AIS LS automatically maintains the air balance in the working chamber and in the front opening changing the number of fan revolutions according to the level of filter contamination. When the threshold value of contamination is reached, the system activates the warning system.



Scanning or clicking the QR-code you can watch the video

AUDIBLE AND VISIBLE ALARM SYSTEM -





Alarms are automatically activated in case the airflow parameters deviate from the preset values.

In the process of warming-up and switching to Main Operation mode, the sound alarm can be manually turned off.

ALARM MESSAGES DISPLAYED ON THE SCREEN:



LAMINAR FLOW FAILURE! FRONT SASH IN INOPERATIVE MODE! LOW INFLOW VELOCITY! HIGH INFLOW VELOCITY! LOW DOWNFLOW VELOCITY! HIGH DOWNFLOW VELOCITY! NO CONNECTION TO SYSTEM BOARD





HIGH-PRECISION SENSORS

Position of moving parts and structural components which influence the protective efficiency of the cabinet is controlled by optical sensors:

- the optical sensor of the front sash position precisely ensures the height of the work opening and compensates for possible stretching of the belts over the operating life of the cabinet;

- the UV unit position sensor does not allow to switch on the UV lamp in its inoperative position.

The UV unit position sensor immediately deactivates the operating UV lamp at the attempt to open the front sash, thus, preventing accidental irradiation of the personnel.

Pressure sensors ensure control of the airflows and are superior to the hot-wire sensors that are usually installed in this type of equipment. Pressure sensors are resistant to dust, humidity, and temperature drop. Therefore, they ensure accurate maintenance of preset parameters over the whole operating life of the cabinet. The sensors detect even slight changes of velocity, direction or balance of the airflows that reduce the protection efficiency of the biosafety cabinet and immediately activate the alarm.



FRONT SASH STOP

To ensure maximum safety, the sliding front sash automatically stops in two cases:

BEFORE CLOSING


Automatic stop of the front sash at 40 mm height from the surface prior to complete closing of the front opening prevents any injury of the operator's hands.

AHEAD OF OBSTACLE

The moving front sash automatically stops in case of contact with an object or a hand of the operator.



Scanning or clicking the QR-code you can watch the video



UNAUTHORIZED ACCESS PROTECTION •———

The automatic locking of the touchscreen prevents unauthorized access to the control system. The control panel can be unlocked by entering the password.





OPERATING MODES

Mode control and cabinet operation control is carried out via touchscreen control panel.

MAIN OPERATION MODE is designed for work with PBA. In this mode, the system automatically maintains the airflows independent of the level of the HEPA filter clogging.

STANDBY MODE is designed for maintaining the cleanliness inside the work chamber with closed front sash (work opening). Thereat, the fans maintain the minimum velocities of the airflows.

DECONTAMINATION MODE is designed for formaldehyde vapor disinfection.

CLEANING MODE is designed for disinfection of the work chamber when fans are on and alarm is off.



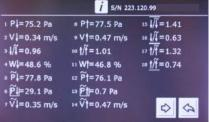


Scanning or clicking the QR-code you can watch the video

SIMPLE AND CONVENIENT SETTING OF AIRFLOW VELOCITY •—

The system ensures separate control of the inflow and downflow velocities as well as automatically maintains the air balance. There is no need to adjust the air balance manually and, therefore, the maintenance time in case of qualification, filter replacement or periodic verifications is sifgnificantly reduced.

Also the system provides highly accurate maintenance of preset airflow velocity at any level of filter clogging and in case of changing ambient conditions (humidity, temperature, pressure).



LOW NOISE LEVEL 49dBA -

The level of noise in real operating environment depends on the dimensions of the operating site, on the cabinet's location as well as on the total background noise and may vary by 3-4 dB(A).



REMOVABLE ARMREST

A removable armrest ensures reliable elbow support of the operator providing additional comfort at work.

The armrest allows for thorough disinfection and autoclave sterilization. It is stored in a special compartment of the pullout UV unit.



Scanning or clicking the QR-code you can watch the video

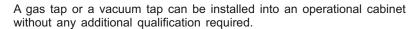






ADDITIONAL OPTIONS

- Prefilter G4
- ULPA filters
- Exhaust hood for connecting the cabinet to the external exhaust system
- Adjustable stand
- High stand
- Additional electric sockets
- Technical gas tap with electromagnetic valve*
- Inflammable gas tap with electromagnetic valve*
- Vacuum tap with electromagnetic valve*
- One-piece tabletop
- IV bar



* The electromagnetic valve automatically locks gas and vacuum supply in case of power cutoff, the cabinet switching-off or alarm activation.

For information about more options please contact with manufacturer or supplier.









LAMSYSTEMS

DISINFECTION SAVY



SIMPLE CLEANING AND DISINFECTION

The configuration of the cabinet ensures simple access to all contaminated surfaces for their disinfection. The armrest and each section of the removable tabletop can be autoclaved. The corners of the tray are rounded to simplify its thorough cleaning.







The sash lifting configuration was designed in accordance with EN 12469.



Scanning or clicking the QR-code you can watch the video

TESTING STVVY



ACCEPTANCE TESTING



The acceptance testing site is designed as a Class 7 clean room and is fitted with qualified equipment for testing each item released. The acceptance test of SAVVY SL consists of 23 obligatory checks the results of which are registered in a corresponding report. A copy of the acceptance test report can be enclosed to the Manual as per customer's request.



SETTING THE AUDIBLE AND VISIBLE ALARM PARAMETERS

Thresholds are adjusted for the audible and visible alarm system.



ELECTRICAL SAFETY

Testing the integrity of the protective ground circuit, the leakage current, the high voltage.







AIR INFLOW AND DOWNFLOW PARAMETERS

The following velocities are set: 0.47 mps for velocity of the inflow through the work opening, 0.35 mps for velocity of the downflow in the work chamber (in accordance with EN 12469).



HEPA FILTER INTEGRITY

The supply and exhaust filters as well as their sealings are scanned.



LEAK TIGHTNESS
OF THE BODY is tested by observing the overpressure created inside of the cabinet.



AIRFLOW VISUALIZATION demonstrates the accuracy of airflow distribution and direction.



Scanning or clicking the QR-code you can watch the video



LIGHTING* corresponds to the requirements of safe operation in the work zone. The illumination of the work zone surface is 2000 lx while the recommended one is 750 lx.



KI DISCUS TEST*

Testing of efficiency of pathogen and microorganism retention in the front opening.



VIBRATION* The root-mean-square displacement caused by vibration at the tabletop centre of the operating cabinet does not exceed 0.005 mm.



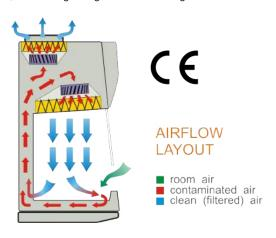
NOISE*

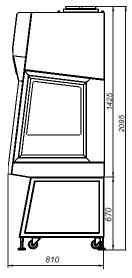
The level of noise meets the requirements of the standard.

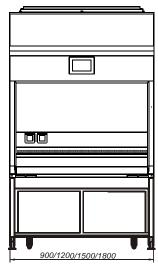
^{*} Tests are performed at the stage of development of the new models for the purpose of confirming the compliance with EN 12469

APPLICATION APPLICATION

- Physical isolation (containment and controlled removal from the work zone) of pathogenic biological agents (PBA) and microorganisms to prevent airborne infection of the staff and contamination of the air in the work room and laboratory environment.
- Minimization of risk of contamination and cross-contamination of the product.
- Possibility to work with small amount of toxic chemicals and radionuclides as well as to remove work agent odors in case of mandatory connection to an active exhaust system using an exhaust hood.
- The cabinet is used to equip individual work places in medical, pharmaceutical and other institutions working with pathogenic biological agents and microorganisms.







MAIN CHARACTERISTICS

Installation work chamber air cleanliness class for suspended particle (aerosol) concentration as per ISO 14644-1

ISO 5	- for particles of 0.5µm and more
ISO M (20; ≥5µm); LSAPC	- for particles of 5.0µm and more
II	Cabinet class according to EN 12469:2000, NSF/AN
H14	Class of the installed HEPA-filters according to EN
	Average velocity of the inflow though the work open
0,35+0,01	Average downflow velocity in the working chamber,
≈ 70	Air recirculation rate in the cabinet. %

MAIN PARAMETERS AND DIMENSIONS								
Article	2E-B.008-09	2E-B.008-12	2E-B.008-15	2E-B.008-18				
Dimensions of the cabinet assembled with stand (WxDxH), mm1000x810x20951200x810x20951500x810x20951800x810x20951800x810x20951800x810x20951800x810x20951800x810x20951800x810x20951800x810x2095								
Dimensions of the cabinet with stand and completely								
opened front sash /WxDxH/, mm1	000x810x2180	1200x810x2180	1500x810x2180	1800x810x2180				
Dimensions of the work chamber (WxDxH), mm	905x610x700	1105x610x700	1405x610x700	1705x610x700				
Height from bottom to work surface	840	840	840	840				
Clean air inflow capacity, m³/h	656-674	795-817	1008-1036	1210-1245				
Exhaust air capacity, m³/h	289-328	354-402	451-512 .	548-623				
Maximum input power without built-in electric sockets, W, not more than	570 .	570	570	610				
Maximum allowed load on the built-in electric sockets, W	1000 .	1000.	1000	1000				
Minimum illumination of the work zone (integral value determined along								
the whole area of the work zone), lx, not less than	2000 .	2000	2000 .	2000				
Weight of the cabinet assembled with the stand (net), kg, not more than	215	255 .	300	335				
Maximum noise level at 1 m distance from the cabinet, dBA	49*	49*.	57*	59*				

^{*} Noise level measured in the «Main Operation» mode in a considerably free sound field according to DIN EN ISO 11201:2010 over the sound reflecting surface (noise level in real-time operating conditions depends on the room size, the cabinet placement, and the background noise level and it can change in the range of 3-4 dB(A)). Uncertainty k = 2dB (A).

www.lamsys.com



LAMSYSTEMS

LAMSYSTEMS CC Turgoyak Road, 2/4 Miass, Chelyabinsk region 456313 Russia Tel./fax: +7-3513-255-255 sales@lamsys.com LAMSYSTEMS GmbH Magdeburger Str. 3 14641 Wustermark bei Berlin Germany Tel.: +49 (0) 30 2555 9888

info@lamsys.com

Published in 2022.

Manufacturer reserves its right to change technical specification and configuration of the equipment in the course of its further development.